


## **Quick Reference Catalog** *Tower parts*

V2. 11/2020



















### Your contact information Manitowoc Crane Care

## **Summary**

Why choose the genuine part?

Cons	umables	
	Greases Grease pump Automatic grease nipples Motorized lubrication Oils Paints Various consumables Set of fixing angles for L mast Set of fixing angles for K mast	14 16 18 20 22 26 28
Safet	ту	
	Slewing ring fixing bolts Hydraulic tensioner Slewing ring seal kit Support plate screw jacks protection Daytime and night Hazard lighting Operating camera Anemometer Giant Vision display MC 602 Cab indicators Cab-IN: interior crane driver lifting TCL+: exterior crane-driver lifting Antirotation assembly	38 40 42 44 48 50 52 54 56 58 59
	Double cable pulling grip  Jib lifting beam	62
:	Technical instructions Thorough examination	

## **Summary**

### Options

•	Support plates	72
•	Cab heating	74
•	Tirax	76
•	Remote Controls	78
•	Batteries and chargers for remote controls	80
•	Crane Control System Options (CCS)	82
•	CCS Tool Kit	83
	Walkie-Talkie	84

## Why choose the genuine part?

## **Control - Manufacturer warranty**





Only the manufacturer has an overall view of the product and, by means of its technical proficiency, it guarantees total compatibility. Generic aftermarket parts meet just a few basic criteria and can modify the characteristics of the machine.

Fixing angle



Control panel



Small gain, big risk!

Mast section



## Why choose the genuine part?

### Advantages of the genuine part:

- Safety,
- Manufacturer warranty,
- Service life,
- Cost control,
- Traceability,
- Quality technical support.

#### Risks of the adaptable part:

- Modification of the crane characteristics,
- Safety problems with serious risks to people and equipment,
- Premature wear of other components,
- Increased maintenance costs and equipment downtime,
- Cancellation of the manufacturer's warranty,
- Annulation de la garantie constructeur,
- No appeal possible against the manufacturer.

## Notes

## **Consumables**

### **Greases**









Greases selected specifically by Manitowoc, respecting the precise specifications defined for each use.







#### **Greases**

#### Standard quality for slewing ring bearings G2 type:

*E-01032-51*\* Cartridge 400 g **H-01032-54** 

Screw Cartridge 400 g **84066032** 

Can 5 kg **G-01032-53** 

#### High-quality for slewing ring bearings GM type \*\*:

*T-61032-74*\* Cartridge 400 g **J-61032-65** 

Screw Cartridge 400 g **84066033** 

Can 20 kg **U-61032-75** 

#### Aerosol for slewing ring gears and teeth P type \*\*:

*P-01032-60\** Aerosol 400 ml **S-01032-63** 

#### Specially selected for fish joints by pins ATD type \*\*:

*N-61032-23\** Can 1 kg **T-61032-05** 

Can 5 kg **84066107** 

## Specially selected for topping up grease in reducer gear S00 type:

*H-12032-52\** Tube 250 g **82016145** 

Can 5 kg **J-12032-53** 

Can 50 kg **K-12032-54** 

## Specially selected for topping up grease in reducer gear G0 type:

*K-12032-08\** Can 1 kg **L-12032-32** 

Can 18 kg **P-12032-12** 

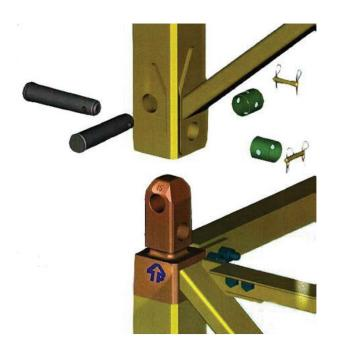
<sup>\*</sup>Material code not sold

<sup>\*\*</sup>Essential in the inspection vehicles!

## **ATD Grease\* for fish joints**

Grease, specially designed in order to increase the lifetime of the mast assembling by pins. Making fitting and dismantling of the pins easier.





Very strong adhesive force on the metallic surfaces, ensuring long conservation of the protecting and lubricating film.

Excellent thermal stability: can be used from -25°C to + 50°C and can be stored from -40°C to + 60°

 $<sup>^\</sup>star$  To be used at each assembly

## **ATD Grease\* for fish joints**

#### **Specially selected for fish joints by pins:**

ATD type Can 1 kg **T-61032-05** 

ATD type Can 5 kg **84066107** 



<sup>\*</sup> To be used at each assembly

## Grease pump\*

Easy to use, convenient and efficient, this pump will be essential to make your greasing operation every day!



This greasing system is easy and clean,
No hands contact with the grease,
Optimal ergonomics thanks to the magnetic support,
Compatible with traditional or screw cartridges

<sup>\*</sup> Essential in the inspection vehicles!

## Grease pump\*

#### **Kit content:**

1 Pump, 1 Adapter for screw cartridges,10 Sealing lids for traditional cartridges,1 User guide

84066027

#### **Consumables:**

#### **Traditional cartridge:**

G2 type 400 g **H-01032-54** 

GM type 400 g **J-61032-65** 

Adapter Box of 24 pieces **84066028** 

#### **Screw cartridge:**

G2 type 400 g **84066032** 

GM type 400 g **84066033** 

Sealing lids **84066029** 

<sup>\*</sup> Essential in the inspection vehicles!

## **Automatic grease nipples**

Installed instead of grease nipples, it will extend the lifetime of your slewing rings ensuring an efficient greasing by releasing accurate and regular quantities with a specially selected grease.





## **Automatic grease nipples**

#### For range GME and GMA.

Including refill with batteries J-01458-97

#### **Refills\*with batteries:**

120 cm<sup>3</sup> (3 months) Sold per 4 **Q-62505-40** 

250 cm<sup>3</sup> (6 months) Sold per 4 **H-62505-56** 

#### **Reinforced connection:**

Refill 250 cm<sup>3</sup> K-01458-98

#### Reducing adapters:

M 8\*125 W-**75375-57** 

M 10\*100 **Q-75375-51** 

M 10\*150 V-75375-56

Elbow fitting V-75375-56

#### For range GME only.

#### **Grease cartridge electrochemical:**

125 cm<sup>3</sup> delivered without batteries **84031284** 

#### For old GMA (HD / GTMR).

#### **Retrofit kit:**

Automatic grease cartridge J-01458-97 and reducing adapters are not included **N-51458-02** 

<sup>\*</sup> Essential in the inspection vehicles!

## **Motorized Iubrication**

This system allows the lubrication of the bearing race and the teeth of your slewing ring with only one grease type.





## **Motorized Iubrication**

Ring lubrication kits:

Kit pinion M10

(4 grease cartridges are included in each kit)				
Kit 4 Internal Greasing Points	K-21995-45			
Kit 6 Internal Greasing Points L-21995-46				
Kit 8 Internal Greasing Points	M-21995-47			
Kit 12 Internal Greasing Points	A-21995-59			
Grease gun:				
	N-64435-77			
Grease cartridge:				
GM type cartridge 400 g	J-61032-65 🔷			
Tooth lubrication kits:				

Kit pinion M12	U-21995-54
Kit pinion M16	V-21995-55
CSS cranes	
Power-supply option	84004522

S-21995-52

### **Oils**

Quality oils, respecting precise specifications, selected for a maximum lifetime of your equipment.











All our oils are not miscible with other brands.

#### **Hydraulic oil for telescoping hydraulic units:**

E Standard Type *E-12032-26\** 

Can 5 litres **84108903** 



F Type (Extreme weather conditions) *B-01032-48\** 

Can 5 litres

Can 25 litres

Can 25 litres

84108902

G-12032-28

D-01032-50



Can also be used for braking devices

#### **Hydraulic oil for hydraulic units Hup, IGO, HD cranes:**

I Type *P-61032-47*\*

Can 5 litres

84108904

Can 25 litres **Q-61032-48** 



## Oils

Oil for reduction gears – RCS Type:				
Q-12032-13*	Can 5 I.	W-61032-77		
	Can 25 I.	S-12032-15		
Oil for reduction	gears – HR Type:			
H-61032-87*	Can 5 I.	84055632		
	Can 25 I.	84108905		
Oil for reduction	gears - HRA Type:			
Q-61032-94*	Can 5 I.	84055662		
	Can 25 I.	84108906		
Oil for reduction gears - RSC Type:				
S-61032-96*	Can 5 I.	84055634	^	
	Can 25 I.	T-61032-97	U	
Oil for reduction gears – RSY Type				
C-61032-36*	Can 5 I.	84055633		
	Can 25 I.	M-61032-91		
Oil for reduction gears construction hoist				

Can 5 I.

TCL

84055313

<sup>\*</sup> Material code not sold

## **Paints**











### **Paints**

	-		
D	м	m	

Primer beige aerosol 400 ml **82021847** 

Primer Can 23,7 Kg **84062805** 

Primer hardener Can 3,7 kg **84062806** 

#### **Solvent:**

Paint thinner X400 Can 5 I **F-11034-99** 

Thinner primer Can 25 I B-68034-24

Lacquer thinner PU/THES Can 25 I **84077707** 

#### Hardener for polyurethane lacquer PU/THES:

Can 5 kg **84012719** 

#### Yellow paint SPU FIN THES:

For cranes supplied after 1992 Can 13,5 kg **84061724** 

#### **Red paint SPU FIN THES:**

Can 13,5 kg **84061724** 

#### Paint for daytime hazard lighting:

Red Can 13,5 kg **84061399** 

White Can 13,5 kg **84061397** 

<sup>\*</sup> Essential in the inspection vehicles!

## **Paints**

POTAIN grey lacquer*:				
Aerosol	400 ml	Z-67034-18		
GL: for cranes supplied after 1992	Can 25 kg	W-67034-16		
PU/THES: for cranes supplied after 2000	Can 13,5 kg	84061420		
POTAIN galvanised la	acquer*:			
Aerosol	500 ml	82013254		
POTAIN sand lacquer	GL / SP:			
For cranes prior to 1992	Can 25 kg	F-01034-82		
POTAIN yellow lacquer 92*:				
Aerosol	400 ml	82028322		
White lacquer:				
Aerosol	150 ml	E-11034-98		
Polyurethane lacquer	Can 13,5 kg	84061397		
Blue lacquer:				
Aérosol	400 ml	82001191		

<sup>\*</sup> Essential in the inspection vehicles!

## **Notes**

## **Various consumables**





Products selected by Manitowoc Crane Care for usual and regular maintenance of your equipment.





## **Various consumables**

Lubricant ropes*:			
LC Type	Aerosol 400 ml	P-61032-70	
Anti-seize compo	und*:		
	Aerosol 400 ml	K-01035-78	
anti-seize agent*	:		
	Aerosol 400 ml	E-01035-27	
Anti-seize paste o	opper:		
	Tube 200 gr	L-15031-98	
Anaerobic fixation	n:		
	Bottle 75 ml	R-12035-36	
Cyanoacrylate ad	nesive*:		
	Bottle 20 gr	H-12035-05	
Repair kit glass be	onding:		
	Tube 412 gr	82020617	
Mastic adhesive:			
D8	Roll 6 m	V-02031-32	
Insulating adhesive tape*:			
Set 10 insulating ac	hesive tapes	B-61031-43	

<sup>\*</sup> Essential in the inspection vehicles!

# **Set of fixing angles for L mast**

Discover our full range of sets of fixing angles for L mast, with or without pin!





You have pins in stock and you want to reuse them?

Order only a set of bare fixing angles and economize the price of pins!

# **Set of fixing angles for L mast**

P12B:		
B-77109-81*	Fixing angles without pins	84063457
	Kit pins + shafts**	84063462
P12C:		
Z-30110-90*	Fixing angles without pins	84063458
	Kit pins + shafts**	84063463
P12D / P16A:		
P-75110-31*	Fixing angles without pins	84063459
	Kit pins + shafts**	84063463
P12E / P20A:		
A-22101-39*	Fixing angles without pins	84063460
	Kit pins + shafts**	84063464
P12ER / P16E /	/ P21A :	
N-82662-81*	Fixing angles without pins	84063461
	Kit pins + shafts**	84063464
P20A/ P21A SP	):	
Q-23101-11*	Fixing angles without pins	84107953
	Kit pins + shafts**	84107954

<sup>\*</sup> Please note, the old equipped code can no longer be ordered anymore!

<sup>\*\*</sup> Kit containing 8 pins + 4 shafts + 4 safety-pins

## **Set of fixing angles for K mast**

For more flexible management of your equipment, we propose equipped fixing angles in the form of a kit.



1 kit of 4 unequipped fixing angles





1 fishplate kit





1 pin kit

# **Set of fixing angles for K mast**

P41A:		
<i>U-61109-57</i> *	Unequipped fixing angles set	W-61109-59
	Fishplate kit	84070143
	Pin kit	84070146
P41A Tirax:		
V-61109-58 <b>*</b>	Unequipped fixing angles set	W-61109-59
	Fishplate kit	84070143
	Pin kit	84070147
P61B:		
82031776 <b>*</b>	Unequipped fixing angles set	82031909
	Fishplate kit	84070144
	Pin kit	84070148
P61B Tirax:		
82031775 <b>*</b>	Unequipped fixing angles set	82031909
	Fishplate kit	84070144
	Pin kit	84070149
P62B:		
82028042 <b>*</b>	Unequipped fixing angles set	82028835
	Fishplate kit	84070144
	Pin kit	84070150
P62B Tirax:		
82028041 <b>*</b>	Unequipped fixing angles set	82028835
	Fishplate kit	84070144
	Pin kit	84070151
<b>4</b> =		31

<sup>31</sup> 

# **Set of fixing angles for K mast**

P800B:		
82019608 <b>*</b>	Unequipped fixing angles set	82025958
	Fishplate kit	84070144
	Pin kit	84070152
P800B Tirax:		
82019609 <b>*</b>	Unequipped fixing angles set	82025958
	Fishplate kit	84070144
	Pin kit	84070153
P850A:		
H-20680-29 <b>*</b>	Unequipped fixing angles set	82014499
	Fishplate kit	84070145
	Pin kit	84070154
P850A Tirax:		
B-18680-61 <b>*</b>	Unequipped fixing angles set	82014499
	Fishplate kit	84070145
	Pin kit	84070155
P854A:		
84071645 <b>*</b>	Unequipped fixing angles set	84071651
	Fishplate kit	84070145
	Pin kit	84070154
P854A Tirax:		
84071646 <b>*</b>	Unequipped fixing angles set	84071651
	Fishplate kit	84070145
	Pin kit	84070155
22		

## Notes

## Notes

## Safety

## **Slewing ring fixing bolts**



Choose bolts specially selected, adapted to your crane with a traceable serial number stamped on the bolt head.





### **Slewing ring fixing bolts**

# Let regularly check or change your bolts for slewing ring

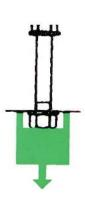
#### Follow the manufacturer's recommendations:

- \* Verification of the tightening of the slewing ring bolts every year, following the instructions in **Chapter 65E** "Slewing ring fixing bolts" or paragraph "Slewing ring fixing bolts" of your catalog that comes with the crane.
- \* Systematic preventive exchange of the slewing ring bolts **untreated** every 8 years or after 16000 hours of operation of the machine.
- \* Systematic preventive exchange of the slewing ring bolts **treated** every 12 years or after 24000 hours of operation of the machine.
- \* Systematic exchange of the slewing ring bolts by change of the slewing ring of the crane, unless specific instructions from Manitowoc.

# Hydraulic tensioner for slewing ring bolts

Hydraulic tensioner is essential tool for tightening hydraulic tension bolts on slewing ring.











# **Hydraulic tensioner** for slewing ring bolts

Manitowoc offers two different types of tensioners for M20 to M27 bolts with a single high-pressure hand pump.

#### **Tensioners:**

M20, M22 and M24 For bolts 82017093

For bolts 82017094 M27

### High pressure hand pump\*:

U-64435-37

### Hydraulic oil LHMF300\*:

Can 5 I.

84062679



\* Two-stage high pressure (150MPa), equipped with oil pressure gauge rapid connector, self-closing-high pressure hose length 3m.

To use this material, please refer to the maintenance section of your crane manual which defines precisely the general rules for tightening your slewing ring bolts.

# Slewing ring seal kit

This slewing ring seal kit is for use with GMA-GME cranes of the Potain brand.



You order the entire assembly and only replace those items used. You therefore always have everything you need for your operations.

# Slewing ring seal kit

Protection of the bearing tracks and maintenance of grease in the travel path.

### Slewing ring seal kit:

84034143

### Composed slewing ring seals\*:

Z-61031-41 V-61031-15 Q-61031-79 Q-61031-56 G-15031-02

### Cyanoacrylate adhesive\*\*:

Bottle 20 gr **H-12035-05** 

### lidded box:

84034044

<sup>\*</sup> seals with lengths of 2 x 7 meters.

<sup>\*\* 2</sup> bottles

# Support plate screw jacks protection

The protection bellows preserves the screw thread from dust and concrete. Compatible with chassis ZC4230, ZD4230, ZD463 et ZX6830.







### The protection bellows:

84058203

The setting of support plates remains easy even after several construction sites usages.

The assembly is possible on a crane in operation.

# **Notes**

# Daytime and night Hazard lighting for tower cranes

The LED night hazard lighting medium intensity is dedicated for a day and nighttime, the secure power of which is integrated in an external stainless steel enclosure.



In accordance with ICAO medium intensity type A and B, FAA L864/L865 flashing lights.

# Daytime hazard lighting for tower cranes

#### **Characteristics:**

This hazard lighting included:

- 1 flashead bi-color (6 projectors red 2000 Cd / white 20000 Cd), aluminium body,
- 1 power control panel with batteries,
- 6 m cable,
- · Automatic day/night switch with photocell,
- · Easy installation and maintenance.

Connecting cable between hazard lighting and control panel (additional cable)

### **Daytime hazard lighting:**

84017772

### **GMA, GMR and GTMR cranes:**

Order 40 m cable\*

84036587

\*For longer lengths, please get in touch with your usual contact.

# Night hazard lighting for tower cranes

The hazard lighting allows — thanks to the proposed light range — to meet the requirements of the ICAO and the FAA for a daytime, night or mixed hazard lighting.



The approval of the system by the local authority of commercial aviation is under the supervision of the customer.

# Night hazard lighting for tower cranes

#### **Characteristics:**

Box: system of protection IP55

Dimensions: 415 X 600 X 300 mm

2 batteries 12 V 90 Ah

#### **Night Hazard lighting:**

Complete set is composed: **82018326** 

- 3 red, low-intensity obstruction lights of type A,
- 3 inox light supports,
- 1 complete control panel with batteries of at least 100 hours discharge time,
- 200 m cable.

#### The various light types\*:

Continuous red light of low luminous intensity:

• Type A 10 Cd IP 66 **82018334** 

• Type B 35 Cd IP 66 **82019122** 

\*Other lights can be proposed on request.

### **Control panel with batteries:**

82018329

Supply voltage: 110V to 400V compatible 50 à 60Hz,

Light output voltage: 24V DC,

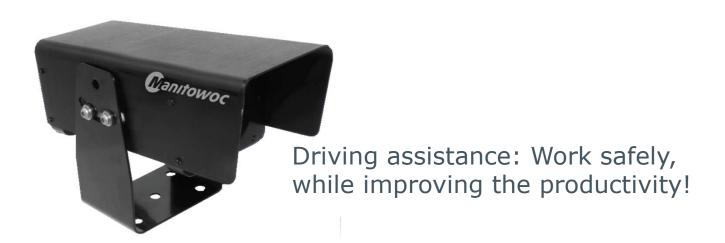
Possible discharge time of 15 (type B light) to 100 hours (type

A light) in continuous operation.

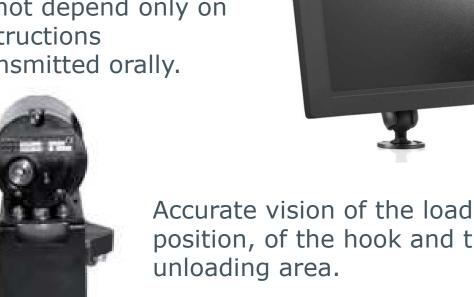
### **Light support:**

Sold alone: **82018336** 

# **Operating camera**



Optimal view allowing to not depend only on instructions transmitted orally.



position, of the hook and the

Reliable radio link with perfect picture in real time.

### **Operating camera**

### For distributing cranes:

Camera kit **84060746** 

Package containing camera, batteries, radio link and accessories, LED screen 12" and auto-contact pack.

### **Optional solar panel:**

Mounted on the trolley together with the battery pack: automatic power supply of the camera without any manual intervention.

J-85985-58

### For luffing jib cranes:

Camera kit **84060747** 

Package containing camera, feed, cable link and tilting support, LED screen 12".

# **Dialog Wind Anemometer**

Compulsory in order to warn about the risk of overturning of cranes or involuntary movement of the load in high winds, this is indispensable to safety\*.







\*For any request, please get in touch with your usual contact.

### **Dialog Wind Anemometer**

### Sturdy and reliable:

- Digital system,
- Tested and certified by the CETIAT,
- Complete basic assembly including: sensor + alarm block+ main display + cables

H-68416-10

Sensor:

J-68416-11

**Cup holder set:** 

Z-68416-25

**Indicator:** 

N-68416-15

**Alarm block:** 

P-68416-16

**Options:** 

Repeater: **Q-68416-17** 

Additional display box (wire link, cable 60m)

For cranes with collector, we propose a solution with radio repeater

Pack including sensor + alarm block + main display + repeater display

F-71406-54

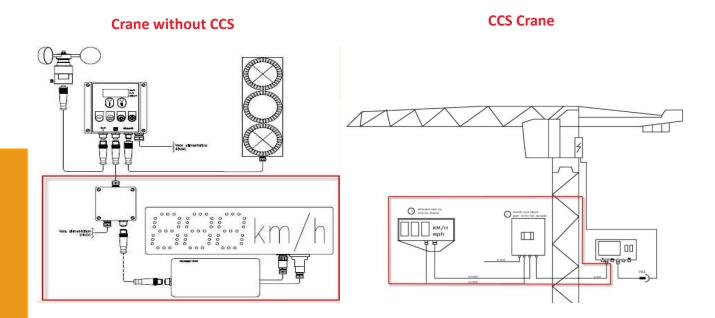
# Giant Vision display for all brands and types of tower cranes

Giant Vision display indicates the wind speed on a large led screen.



**Limits** the amplified danger of accidents during extreme weather conditions

**Visible** by all people on the site up to 50 meters, all times of day and night



# Giant Vision display for all brands and types of tower cranes

**Crane without CCS** 

XXL wind display:

84002612

**Complement:** 

For any request, please get in touch with your usual contact.

**CCS Crane** 

XXL wind display:

84042786

**Switch box:** 

84043689

**Crane foot display, software version > V1.5.5.** 

For any request, please get in touch with your usual contact.

MR Refresh (MRXX8) crane \*:

\*For any request, please get in touch with your usual contact.

# MC602 System anticollision

MC602\* more user friendly, able to communicate with the previous Top Tracing I and Top Tracing II systems.

This new system allows to prevent the danger of collision between the cranes, but also to limit the crane working zone in order to avoid forbidden overslewing of buildings, aerial lines.

Display



Computer



\*For any request, please get in touch with your usual contact

# **Notes**

### **Cab indicators**

Make your cranes comply with the article R.233-20 of the labour code: requires the mounting of efficient and performance indicators in the cab.



### **Cab indicators**

### Cab indicator kit "Dialog Visu":

Standard assembly including display, interface block, connecting cable and rail DIN.

H-47113-50

This kit will be completed with an additional set (connecting cable, sensors...) to be defined according to the crane type, its initial composition of the existing safety devices.

For any request, please get in touch with your usual contact.

#### **Anemometer option:**

Wind **U-02670-48** 

Anemometer sensor, cable and support allow the reading of speed wind on cab indicator.

### **External signaling kit:**

Wind signaling kit P-68416-16

Adaptor connects to visu N-63522-90

### **Option repeater on crane foot:**

Repeater kit wind Q-68416-17

Supply **U-68416-21** 

Bloc can visu **Q-72406-21** 

# Cab

# New interior crane-driver lifting equipment




New interior crane-driver lifting equipment for Potain mast sections, compatible with all K mast sections (1,6 m, 2 m et 2,45 m) with new and old access.

Option to retrofit the existing mast sections to change these into Cab-IN mast sections: contact us.

- Installation of the crane-driver lifting equipment is carried out at the same time as the crane and alongside the access ladders
- No extra transport and storage costs as the Cab-IN stays permanently in the masts.

Optimal management of the mast section fleet, compatible with:

 All current mast section bases (fixing angles, chassis and crossshaped bases).



- Arrival/departure platforms enclosure.
- Upper and lower sensors on the lift cab for safety when in use.
- 360° visibility from the crane-driver lifting equipment interior for inspecting the mast sections.
- Drive unit maintenance from the inside of the cranedriver lifting equipment.

# Tower Crane Lift (TCL+): the motorized external construction hoist ergonomic



The new model TCL+ is developed and distributed for your all Potain tower cranes.

Fits all K mast sections on tower cranes (for other masts or mixed masts, please contact us).

Reversible cab (opening door left or right)
In compliance with applicable standards
and recommendations\*

Easily adaptable equipment for reduced fitting time:

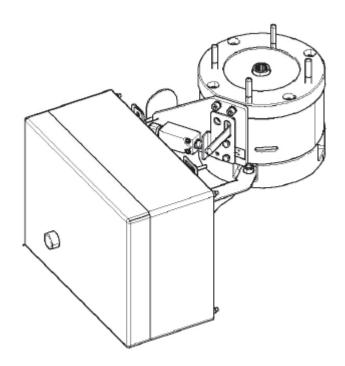
- Fitted on the exterior of the mast section, using the crane or independently with an optional derrick. No modification of the mast sections is required.
- Lightweight and adaptable anchorage parts, identical for all mast sections.
   Large gap between anchorages, for reduced fitting time.
- Fast connection of the galvanized rack mast sections using captive screws.
- A retrofit kit is also available for the classic TCL.
- Compliant with the crane lift standard EN 81-43.
- In France: in accordance with recommendation R.495. From January 1, 2019, motorized access is mandatory if the crane cab requires an ascent of more than 30 m.



### **Antirotation Assembly**

This system is an additional brake mounted between the gearbox and the slewing motor.

It aims to limit the "autogiration" or "uncontrolled spinning" of the slewing part of the crane when left in weathervane and is exposed to abnormal wind effects on site.



The device is set up specifically for each configuration of crane and at each site. At each dismantling of the crane, it is compulsory to disable the system or remove it.

The adjustment values are defined by the technical support of Manitowoc Crane Care.

### **Antirotation Assembly**

The antirotation assembly is composed of « antirotation » Mechanism, electrical panel, electrical panel bracket.

### **Antirotation assembly:**

For flanges 200 mm (SL1) **82007096** 

For flanges 250 mm (LP2) **82007097** 

# Double cable pulling grip with swivel\*

Reinforce safety when changing cables.

These new generation cable pulling grips with central swivel are ideal for safewire rope replacement.

They meet the obligations of European regulations, in particular the "Machinery" Directive 2006/42/EC.





\*Usable for cables with no ends.

# Double cable pulling grip with swivel\*

Rope diameter:	
8/10	84063553
10/15	84051421
15/20	84051422
20/25	84063554
25/30	84063564
30/35	84063565

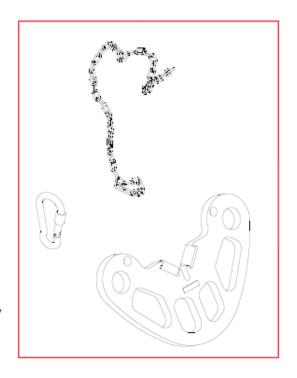
<sup>\*</sup>Usable for cables with no ends.

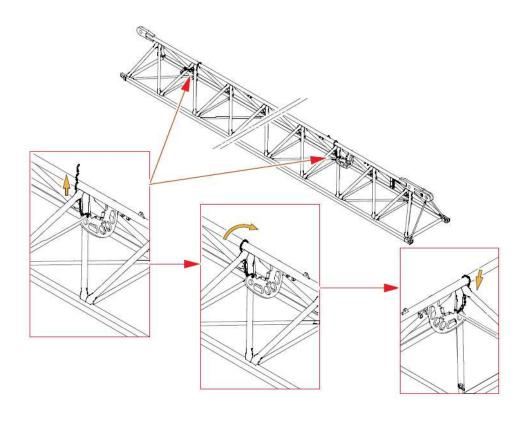
# Jib lifting beam

Reinforce safety on your site by using a lifting beam.

Handling and shifting crane elements are delicate exercises which can cause accidents.

In order to minimize the danger and to improve safety on your site, Manitowoc proposes a jib lifting beam.





# Jib lifting beam

### Jib lifting beam:

For round bar of 40 mm to 170 mm.

Max. load per lifting beam: 17500 daN. **84003496** 

Weight per lifting beam: 30 kg.

#### **Advantages:**


Secures the slinging operation, especially for double tie bar lines. The beam separates the chains allowing room for the tie bars to lift without catching the chains.

### **Technical instructions**

Systematically supplied with the new cranes, they are carried out in perfect accordance with the crane composition.



They also can be supplied on request.





"The company manager must put at the disposal of qualified persons which are in charge of the inspections, tests and proofs to be carried out, the required documents such as the manufacturer's instructions, conformity declaration or certificate, the reports of the previous inspections and the maintenance log-book of the machines".

Extract of the decree of March 1st, 2004 (J.O. N°77 of March 31,2004, page 6189, text N°25) Article 3,b.

### **Technical instructions**

### **Cranes manufactured after 1992:**

For GMA cranes C-62985-29

For GME cranes E-62985-31

**Cranes manufactured in 1992 or prior to 1992:** 

For GMA cranes D-62985-30

For GME cranes **F-62985-32** 

The complete sets of manuals in form of a USB stick:

For cranes manufactured after 1992 **84070396** 

**Neutral maintenance booklet for tower cranes:** 

Neutral maintenance booklet V-85985-92

# Thorough examination

# The objective of thorough examination is avoid a crane accident. We classify the risk in 4 areas :

- 1. Collapse of the crane,
- 2. Collapse of the load,
- 3. Uncontrolled movement,
- 4. Safety of operators (crane operators, planners, technicians).

Manitowoc owns specific stock of mechanical items dedicated to thorough maintenance examination of old tower cranes for brands Potain, BPR, Cadillon and BKT:

- \* Reducer,
- \* Drum,
- \* Motor,
- \* Brake,
- \* Transmission / Gearbox.

The thorough examination of tower cranes is defined by law on 3 March 2004 concerning thorough examination of tower cranes

\* This technical maintenance can be perform by our Manitowoc technicians

# **Notes**

# **Notes**

# **Options**

# **Support plates**

Made from composite material, light and strong, They are a better substitute for wooden plates which are usually used for wedging cranes or other mobile cranes.



Support plates exist in rectangular models, round and planks.







# **Support plates**

## **Rectangular models – Set of 4 plates:**

1000*750*50 mm	38 kg/plate	<b>Z-82985-60</b>
1000*1200*60 mm	72 kg/plate	W-82985-58
1000*1200*80 mm	96 kg/plate	D-83985-22

## **Square models – Set of 4 plates:**

600*600*40 mm	15 kg/plate	V-82985-57
600*600*60 mm	21,5 kg/plate	X-86985-98
600*600*80 mm	28,5 kg/plate	J-86985-39
750*750*50 mm	28 kg/plate	F-83985-93
800*800*40 mm	25,5 kg/plate	E-86985-12
800*800*50 mm	32 kg/plate	C-86985-56
800*800*60 mm	38 kg/plate	Z-86985-76
1000*1000*50 mm	50 kg/plate	N-87985-24
1000*1000*50 mm	50 kg/plate	N-87985-24
1400*1400*100 mm	200 kg/plate	82029208

## **Square model – Set of 2 plates:**

400*400*50 mm	8 kg/plate	S-86985-70
---------------	------------	------------

## **Round models - Set of 4 plates:**

Ø 700 - 50 mm	19 kg/plate	82008919
Ø 800 - 50 mm	25 kg/plate	82003476
Ø 900 - 40 mm	25 kg/plate	A-86985-54
Ø 900 - 60 mm	38 kg/plate	B-86985-55
Ø 1000 - 80 mm	62 kg/plate	W-85985-24
Ø 1200 - 60 mm	68 kg/plate	82003475
Ø 1200 - 80 mm	95 kg/plate	03142474

## Planks - Set of 4 plates:

# **Cab heating**

A quality heating device, specially selected for crane cabs.

## Cab heating:

Power: 2000 W

Size: 253\*253\*164 mm

Weight: 5.5 kg

Low noise level: 50 dB

Ventilation function for the summer

Room thermostat control

Q-15418-19







# **Notes**

## Tirax 80

Tirax is a tool, which allows to insert and to extract mast pins\* (1,6 m, 2 m or 2,45 m) without effort, in safety and near silent.



\* Requires use of special pins equipped with gripping heads

# Tirax 80

## **Complete tirax:**

Tool consisting of a hydraulic cylinder of traction with gripping jaws.

D-44384-51

Supplied by portable hydraulic unit connected by sleeved hoses.

# **Remote controls**

Especially adapted to your cranes, either recent or old ones and taking into account the features of each of the mechanisms.







## **Remote controls**

Tell us the model and serial number of your crane, and we will indicate the part number and price of the remote control which suits.

## 4 remote-control ranges are proposed:

#### PRB1:

For small cranes (and overhead travelling cranes)

### PRC:

For ranges GMA: HDT and GTMR

## PRS or PRM:

For ranges GME: MD, MDT and MR

## V3 and CCS:

For ranges GME: MD and MDT

## **Composition kit remote-control:**

- 1 transmitter ( PRB, PRC, PRM or PRS),
- 1 receiver (connector included),
- 1 charger,
- 2 batteries.

# **Batteries and chargers for remote controls**



We offer 3 types of batteries and chargers for remote controls depending of your crane generation.





# **Batteries and chargers for remote controls**

Charger 110 / 220 V P8:				
Voltage 9,6 V	D	F-63418-87		
Battery 9,6 V / 1,2 Ah:				
150*60*20 mm	A	D-63418-85		
Charger 110 / 220 V / 300 MAh:				
Voltage 9,6 V	С	A-63418-59		
Battery 9,6 V / 0,6 Ah:				
60*60*20 mm	В	Z-63418-58		
Charger 110 / 220 V:				
Voltage 3,6 V	C	N-63418-94		
Battery 3,6 V / 2,75 Ah:				
50*60*20 mm	В	84086052		

# **CCS** options



■ Top site

## 84028029

Software Version > 1.5r7. Software upgrade possible\*



TT3

Defined according to your crane\*

Software Version > 1.5r7.
Software upgrade possible\*





# Recorder **84028031**



84010450

\*For any request, please get in touch with your usual contact

# Crane Control System tool kit (CCS)

Cranes equipped of Crane Control System (CCS) technology require specific tools to realize maintenance.

### **CCS** tool kit:

This backpack, pratical and ergonomic, included all essential tooling troubleshooting CCS cranes (20 toolings, accessories, connections kit, contacts ...)

84054165



All the elements contained in this kit\* are also available for sale separately:







\*For further information on the content of this kit (tool details, references, use...), Please refer to 'CCS Tools Catalogue' (included on tool kit or available upon request )

## Walkie-talkie



For a true communication between crane driver and slinger, our walkietalkies offer guarantee of optimum productivity.

This model was selected by our own after sales service that uses it regularly in its interventions on cranes.

## Our kit is included:

- 2 transmitters receivers
- 2 rechargeable batteries NiMH
- 1 dual charger (2 USB micro connexions)
- 2 belt clips.

## Kit walkie-talkie:

Power 500 mW, allows to communicate up to 10 km distance, 18h battery life.

82005259



# **Notes**

# Notes

# **Documentation and giveaways on line**

Manitowoc Direct is the ultimate resource center for all the sales and marketing information you'll need for your Manitowoc Cranes.


### Website:

https://www.manitowoccranes.com/en-GB



You can find our giveaways also on our website:

http://www.manitowoc-shop.eu





## **Regional headquarters**

#### **Americas**

Milwaukee, Wisconsin, USA Tel: +1 920 684 6621 Fax: +1 920 683 6277

Shady Grove, Pennsylvania, USA Tel: +1 717 597 8121 Fax: +1 717 597 4062

#### **Europe and Africa**

Dardilly, France - TOWERS Tel: +33 (0)4 72 18 20 20 Fax: +33 (0)4 72 18 20 00

Wilhelmshaven, Germany - MOBILE Tel: +49 (0) 4421 294 0 Fax: +49 (0) 4421 294 4301

#### **APAC**

Shanghai, China Tel: +86 21 6457 0066 Fax: +86 21 6457 4955

Singapore

Tel: +65 6264 1188 Fax: +65 6862 4040

#### Dubai, UAE

Tel: +971 4 8862677 Fax: +971 4 8862678/79

**Middle East and India** 

### **Parts offices**

#### **France**

Manitowoc Crane Care France SAS Tel (FR): +33 (0)4 72 81 51 51

Tel (EN): +33 (0)4 72 81 51 50

#### Germany

Manitowoc Crane Group Germany GmbH Tel: +49 (0) 21 73 8909-0

#### **Italy**

Manitowoc Crane Group Italy Srl Tel: +39 174 26 166

#### **Poland**

Manitowoc Crane Group Poland Sp. z o.o Tel: +48 22 843 3824

#### The Netherlands

Manitowoc Crane Group Netherlands B.V. Tel: +31 (0) 76 5783999

#### **Portugal**

Manitowoc Crane Group Portugal Lda Tel: +35 1 22 96 98 840

#### U.A.E.

Manitowoc Crane Group ME FZE

Tel: +971 4 8862677

#### Russia

Manitowoc Crane Group CIS Tel: +7 495 641 23 59

#### **United Kingdom**

Manitowoc Crane Group (UK) Ltd Tel: +44 1280 81 88 30









This document is non-contractual. Constant improvement and engineering progress make it necessary that we reserve the right to make specification, equipment, and price changes without notice. Illustrations shown may include optional equipment and accessories and may not include all standard equipment.