



DATE: July 1, 2008

SUBJECT: GROVE CRANE

PRODUCT IMPROVEMENT PROGRAM

iFLEX2 System Updates

MODEL(S)

AFFECTED: RT540E, RT600E and RT700E equipped with the iFLEX2

LMI System

PURPOSE:

Section 1

Manitowoc Crane Care has been advised that there are potential issues with the iFLEX2 LMI systems that could results in erroneous LMI light bar readings, erroneous fault codes and/or system memory loss. Crane Care requests your assistance in updating these systems to correct these issues.

Section 2

Manitowoc Crane Care has determined that the LMI Override key switch orientation and the corresponding decals may not correctly match on the affected units. Crane Care requests your assistance in checking the orientation of the LMI Override key switch to determine the accuracy of the corresponding decal.

OPERATIONS REQUIRED:

Section 1

Upload the LMI CPU and the LMI front console with updated files to correct the potential issues described above. An instructional video to upload the files is available for download from the **Global Warranty Express (GWX) system.** This video will offer step by step instructions on how to upload the new software to the LMI CPU and the LMI front console. The new software required for this update must also be downloaded from the **(GWX)** system.

Section 2

Order 2 new LMI override decals per machine. Attached to this PIP letter are decal specification sheets. You will need to select the proper decal part numbers depending to the language your machines decals are in. Using the attached illustration locate the decals and determine if the key switch orientation and decals match. If they match, no action is required and you may discard the unused decals. If they do not match, replace the existing decals with the new decals.







REIMBURSEMENT:

Crane Care will reimburse you up to 1 hour per machine at your current warranty reimbursement rate to cover your actual rework time. You will also be reimbursed up to 2 hours travel. You must submit a warranty claim and Certification of Work Performed to receive reimbursement.

Confirmation of the completed Product Improvement Program must be submitted to Manitowoc Crane Care within 60 days after the scheduled rework. Failure to complete this Product Improvement Program could result in damage to the crane.

If you have any questions regarding this Product Improvement Program, please contact the Manitowoc Crane Care office.

Manitowoc Crane Care







CERTIFICATION OF WORK PERFORMED PIP G08-109

COMPANY NAME				
ADDRESS				
CITY/STATE		POSTAL C	ODE	
Please mail or fax to:	Manitowoc Crane 1565 Buchanan 1 Shady Grove, PA FAX: 717-593-59	rail East 17256-0021		
DATE COMPLET	ED	MODEL	<u>S/N</u>	
1				
2.				
3.				
4.				
5.				
I certify that the PIP has			nine(s).	
Print Name PLEASE PHOTOCOPY		Position RMS ARE REQUIRE	Date D.	







FIRST DECAL PART NUMBERS

A DANGER

Improper use of LMI Override Key could result in serious injury or death.

This system is equipped with a remote located override switch behind a removable panel, located behind the operator's seat.

This key switch bypasses control lever lockout function of the Load Moment Indicator device.

The switch may only be used by authorized personnel during emergency situations.

See LMI operator's manual.

80005871

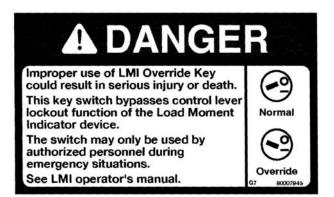
Foreign Language Chart		
Part Number	Language	
80005873	DE - German	
80005874	DK – Danish	
80005875	ES - Spanish	
80005876	FR - French	
80005877	IT – Italian	
80005878	NL - Dutch	
80005879	NO - Norwegian	
80005880	PL - Polish	
80005881	PC - Portuguese-Continental	
80005882	PT - Portuguese-Brazilian	
80005883	RU – Russian	
8000	SE - Swedish	

www.manitowoccranegroup.com





SECOND DECAL PART NUMBERS

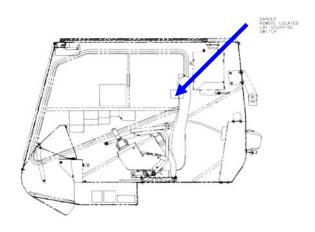


Foreign Language Chart		
Part Number	Number Language	
80005884	DE - German	
80005885	DK – Danish	
80005886	ES - Spanish	
80005887	FR - French	
80005888	IT – Italian	
80005889	NL - Dutch	
80005890	NO - Norwegian	
80005891	PL - Polish	
80005892	PC - Portuguese-Continental	
80005893	PT - Portuguese-Brazilian	
80005894	RU – Russian	
8000	SE – Swedish	

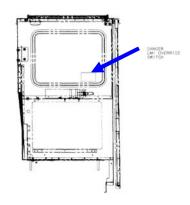




DECAL LOCATIONS IN CAB



CAB LEFT INSIDE VIEW



CAB REAR INSIDE VIEW

